# Overcoming Barriers to Care

Seth Serxner, Ph.D., M.P.H. Strategic Advisor Serxner LLC Montara, California

#### **Jake Glover**

Chief **Operating** Officer EdLogics
Virginia Beach, Virginia



The opinions expressed in this presentation are those of the speaker. The International Foundation disclaims responsibility for views expressed and statements made by the program speakers.







### Impact of Low Health Literacy



- Raises hospitalization risk by 4x<sup>1</sup>
- Adds \$106-\$238 billion to U.S. healthcare costs annually<sup>2</sup>
- Causes 50% of medication non-adherence, leading to 125,000 deaths yearly<sup>3</sup>
- Doubles the risk of poor chronic disease management<sup>4</sup>
- Reduces preventive care participation by 50%<sup>5</sup>
- Improving literacy boosts health outcomes by 30%<sup>6</sup>
- Increases anxiety/depression risk by 2.3x<sup>7</sup>

<sup>1</sup> NAAL, 2003, https://nces.ed.gov/pubs2006/2006483.pdf

<sup>2</sup> NAM, https://www.ncbi.nlm.nih.gov/books/NBK216035/

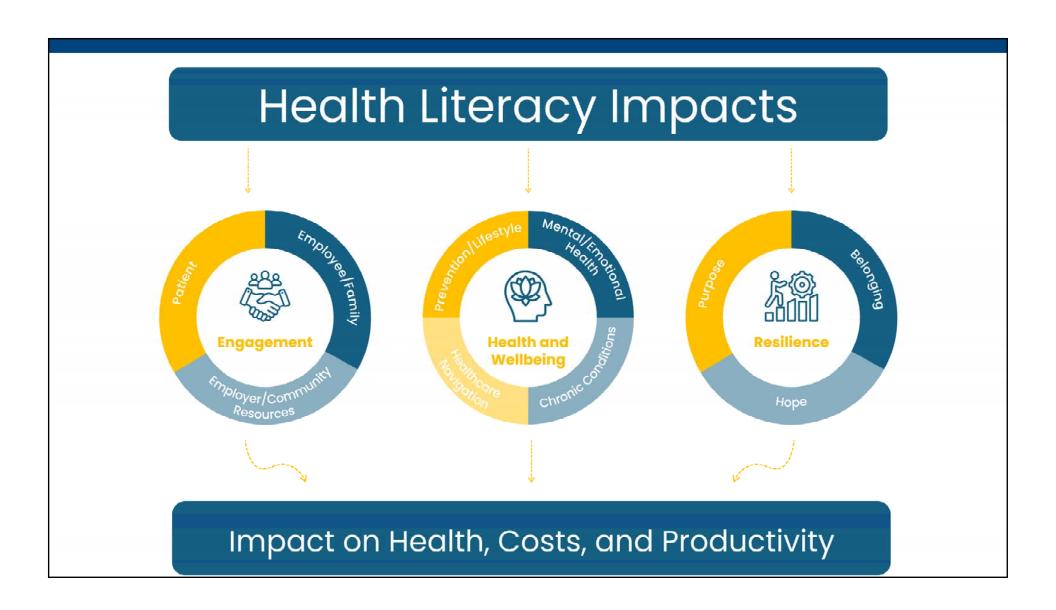
<sup>3</sup> WHO, https://www.who.int/news-room/fact-sheets/detail/adherence-to-long-term-therapies

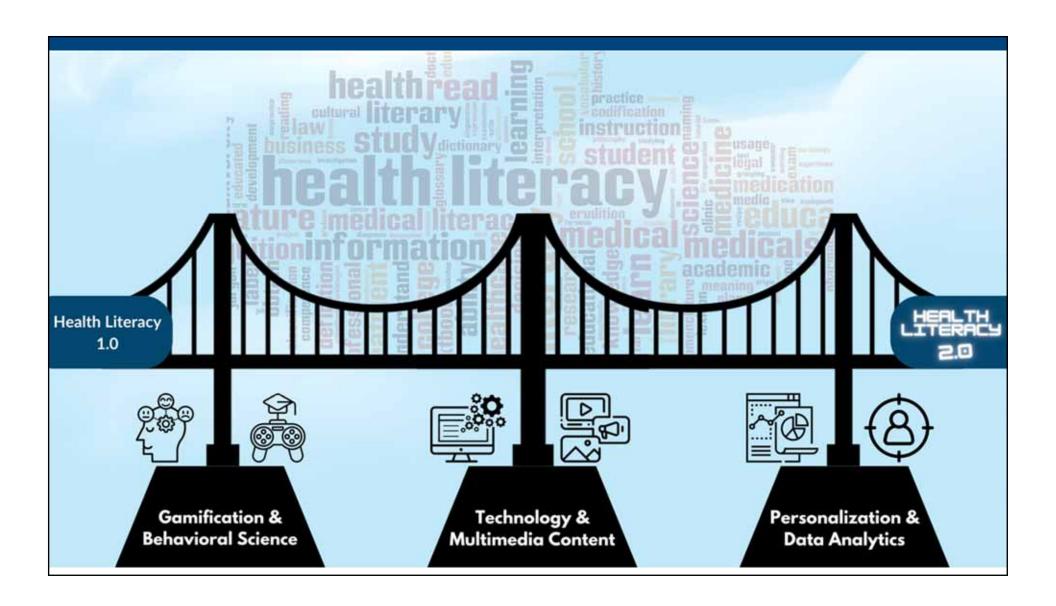
<sup>4</sup> CDC, https://www.cdc.gov/healthliteracy/learn/Understanding.html

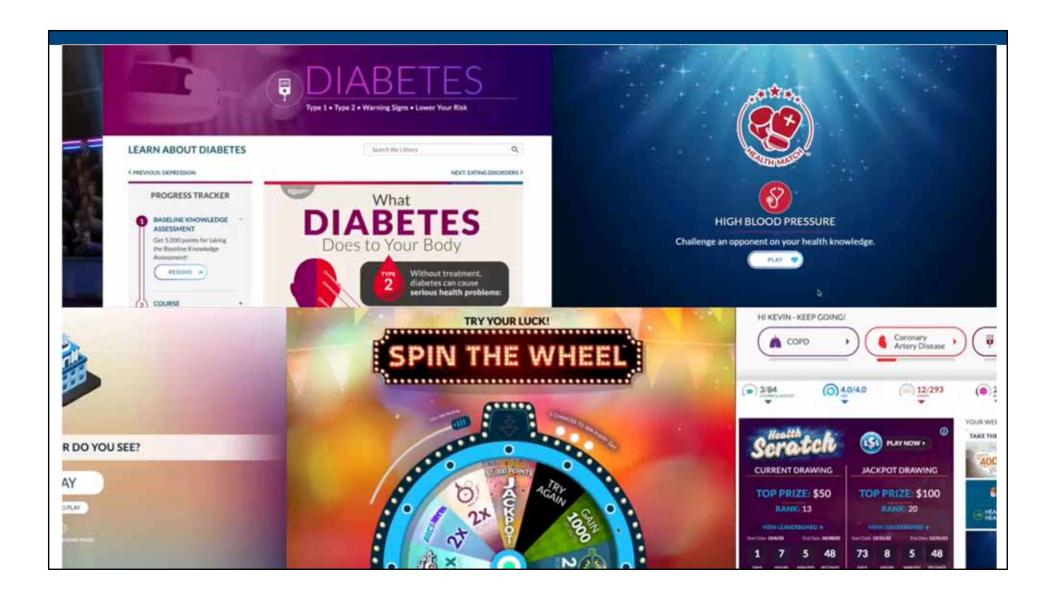
<sup>5</sup> JEHC, https://www.ncbi.nlm.nih.gov/pmc/articles/PMC7889072/

<sup>6</sup> CDC, https://www.cdc.gov/healthliteracy/learn/Understanding.html

<sup>7</sup> BMC Public Health, https://www.ncbi.nlm.nih.gov/pmc/articles/PMC9948257/










### **Engagement and Education Engine**

- Hyper-personalized
- Relevant content
- Multimedia
- Al-driven interactivity
- Unique rewards and incentive engine
- Easy to navigate links to benefit programs
- Strategic insights





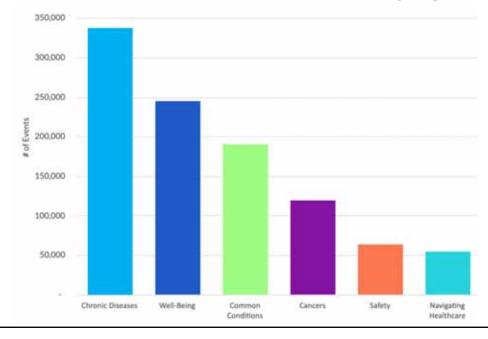
### Learning Activities by Category

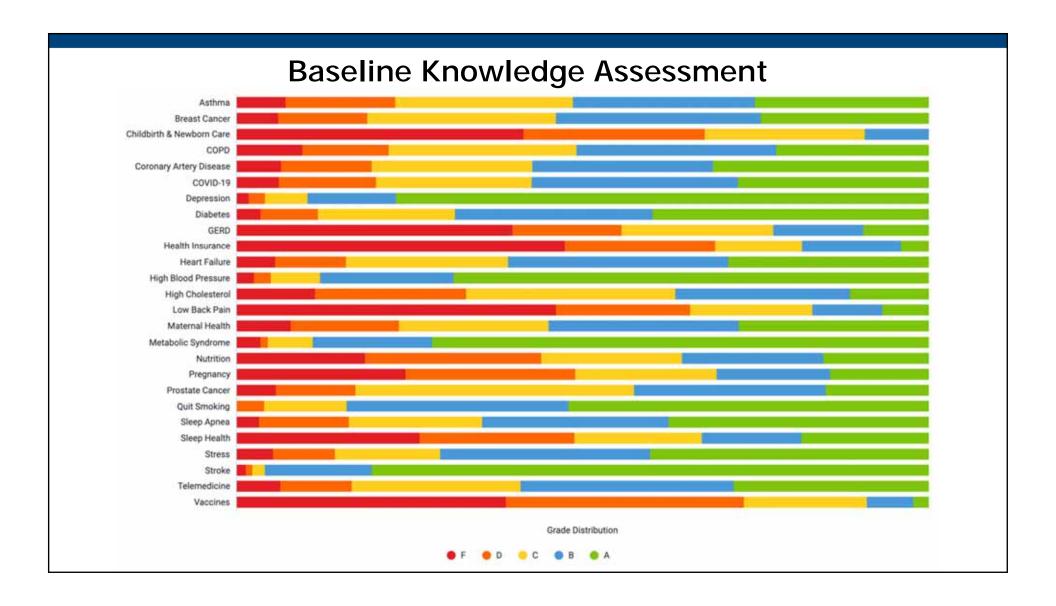
55% of utilization focused on chronic conditions and cancers (high-cost areas)

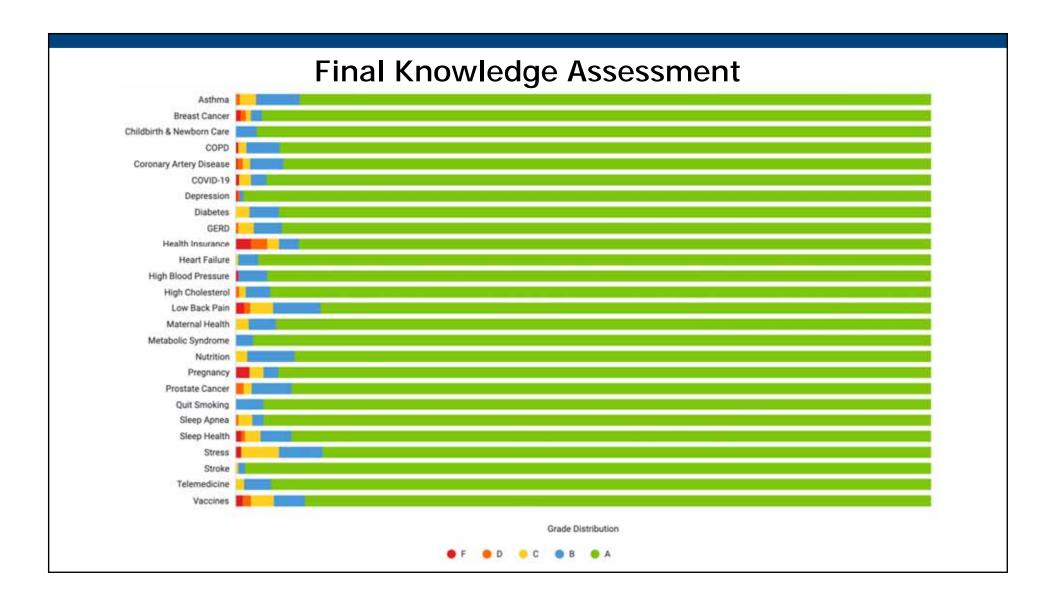
Chronic Conditions: 33% Cancers: 12%

Well-Being: 24% Safety: 6%

Common Conditions: 19% Navigating Healthcare: 5%







### **Learning and Empowerment Outcomes**

DISEASE STATE	EMPLOYEE CONFIDENCE 1 = Knows A Little   5 = Knows A Lot			KNOWLEDGE IMPROVEMENT Based on assessment scores of 0-100		
	PRE	POST %	Increase	BASELINE	FINAL	% Increase
Asthma	3.4	4.0	18%	75	98	31%
Breast Cancer	2.6	3.8	46%	80	100	25%
COPD	2.8	3.7	30%	76	99	30%
CAD	3.0	3.9	29%	74	99	34%
Coronavirus	4.2	4.4	4%	80	99	24%
Depression	3.8	4.1	8%	94	100	6%
Diabetes	3.4	3.8	13%	77	98	28%
GERD	2.5	3.5	39%	60	100	66%
Health Insurance and						
Benefits	2.7	3.4	28%	46	99	117%
Heart Failure	3.1	3.9	24%	75	98	31%
High Blood Pressure	3.3	3.8	17%	80	99	24%
High Cholesterol	3.1	3.7	20%	64	99	54%
Low Back Pain	2.9	3.7	24%	57	98	72%
Metabolic Syndrome	3.2	3.7	15%	87	100	14%
Prostate Cancer	2.4	3.9	61%	60	97	61%
Sleep Apnea	2.9	3.9	35%	68	98	44%
Sleep Health	2.7	3.6	33%	59	99	67%
Stress	3.6	4.2	18%	94	100	6%
Stroke	2.9	3.7	26%	87	99	14%
Telemedicine	2.8	3.9	40%	83	100	21%
Vaccines	4.0	4.1	2%	64	97	50%
AVERAGE	3.1	3.8	23%	73	99	35%



**Health Insurance**: 72% increase in understanding of how to calculate out-of-pocket costs with an 80/20 plan design with a deductible

**Low Back Pain**: 71% increase in understanding that exercise often helps with low back pain

**Prostate Cancer:** 68% increase in understanding that most cases of prostate cancer don't need treatment

**Coronary Artery Disease**: 66% increase in understanding that smoking is the single strongest risk factor for CAD

**Health Insurance**: 64% increase in understanding of what coinsurance means

### Top 5 User Interests by Category

#### CHRONIC DISEASES

- 1. Anxiety
- 2. Depression
- 3. Low Back Pain
- 4. High Blood Pressure
- Sleep Apnea

#### **CANCERS**

- 1. Breast Cancer
- 2. Colon Cancer
- 3. Lung Cancer
- 4. Prostate Cancer
- 5. Ovarian Cancer

### COMMON

- 1. Back Pain
- 2. Migraine Headache
- 3. Indigestion And Heartburn
- 4. Sinusitis
- 5. Skin Conditions

#### WELL-BEING

- 1. Exercise
- 2. Weight Management
- 3. Stress
- 4. General Health
- 5. Sleep Health

#### NAVIGATING HEALTHCARE

- 1. Taking Medications
- 2. Health Insurance
- 3. Telemedicine
- 4. Caregiving
- 5. Specialty Medications

#### SAFETY

- Workplace Health & Safety
- 2. Home Safety
- 3. Personal Safety
- 4. Summer Safety
- School Safety

### **Top 15 Most Engaged Topics**


#### **ALL TIME**

- 1. Cancer
- 2. COVID-19
- 3. Asthma
- 4. Addiction
- 5. Home Safety
- 6. Anxiety
- 7. Depression
- 8. Back Pain
- 9. Exercise
- 10. Coronary Artery Disease
- 11. Abdominal Pain
- 12. High Blood Pressure
- 13. Diabetes
- 14. Nutrition
- 15. High Cholesterol

#### Q2 2024

- 1. Addiction
- 2. Men's Health
- 3. Exercise
- 4. COVID-19
- 5. Quit Smoking
- 6. Nutrition
- 7. Asthma
- 8. Summer Safety
- 9. Women's Health
- 10. Depression
- 11. Home Safety
- 12. Children's Health
- 13. Anxiety
- 14. Workplace Health & Safety
- 15. Back Pain

### **Member Satisfaction**



### Vendor Referral Program



## Your Feedback Is Important. Please Scan This QR Code.



**Session Evaluation**