
Pension Plan Actuarial Basics for the Nonactuary

Jake Libauskas, FSA, EA, MAAA, FCA

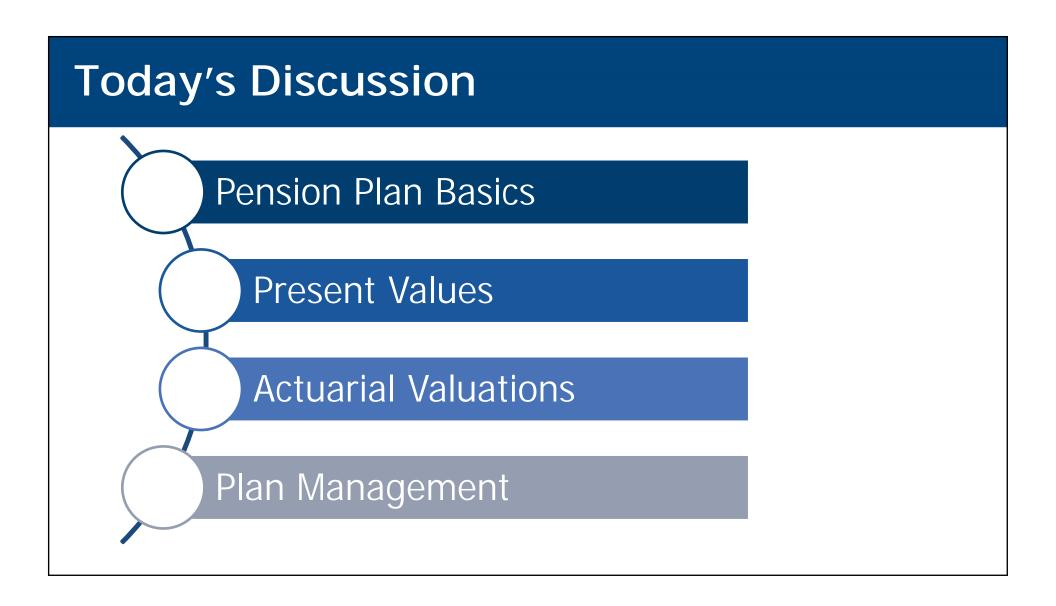
Consulting Actuary Cheiron, Inc. Chicago, Illinois Alice Alsberghe, ASA, EA, MAAA

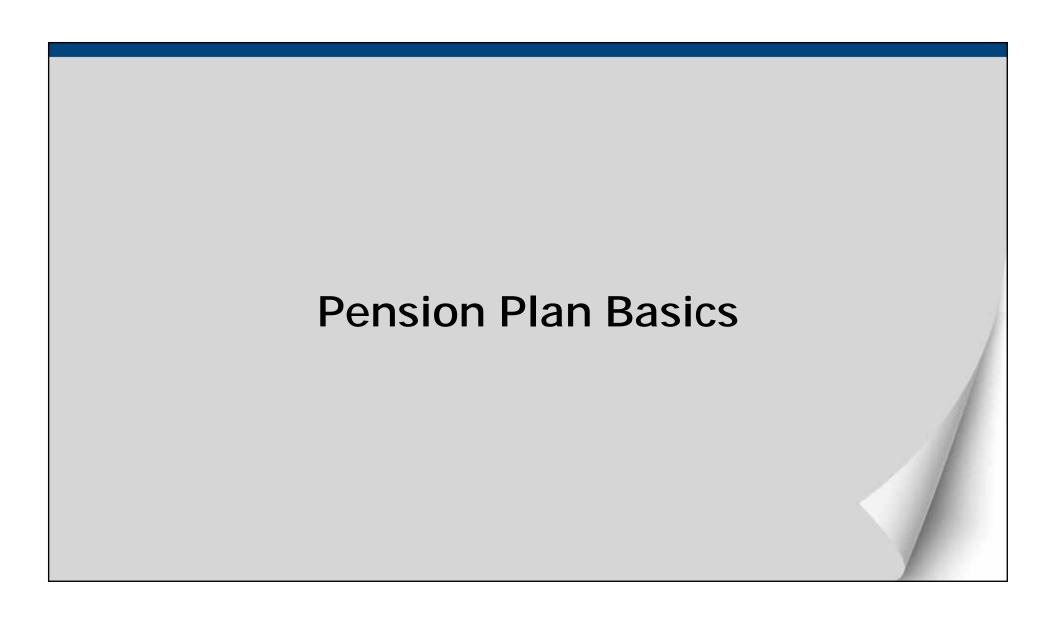
Consulting Actuary
Cheiron, Inc.
Solana Beach, California



The opinions expressed in this presentation are those of the speaker. The International Foundation disclaims responsibility for views expressed and statements made by the program speakers.









Defined benefit

The pension plan promises to pay a benefit determined by the plan provisions



Funded over career

Contributions are made over the working lifetime of the participant



Lifetime benefit

Participant receives benefit in retirement for lifetime (and possibly spouse's too)

A pension plan is a promise to pay a predetermined benefit to participants that is funded over their career by contributions and investment growth.





Contributions + Interest = Benefits + Expenses

Contributions and interest earned on those contributions over time must equal benefits paid to participants and expenses of running the pension plan

C+I=B+E

- How do you ensure that contributions and interest will be adequate to pay promised benefits and expenses?
 - Routinely monitor
 - Adjust as necessary
 - Consult an actuary

- What is an actuary?
 - Professional who assesses financial risks by using mathematics to anticipate the future
- Why do you need an actuary?
 - Unknown contributions
 - Unknown interest
 - Unknown benefits
 - Unknown expenses



Role of the Actuary in a Pension Plan



Monitor plan

Calculate the plan's funded status and contribution requirement



Advise on benefit changes

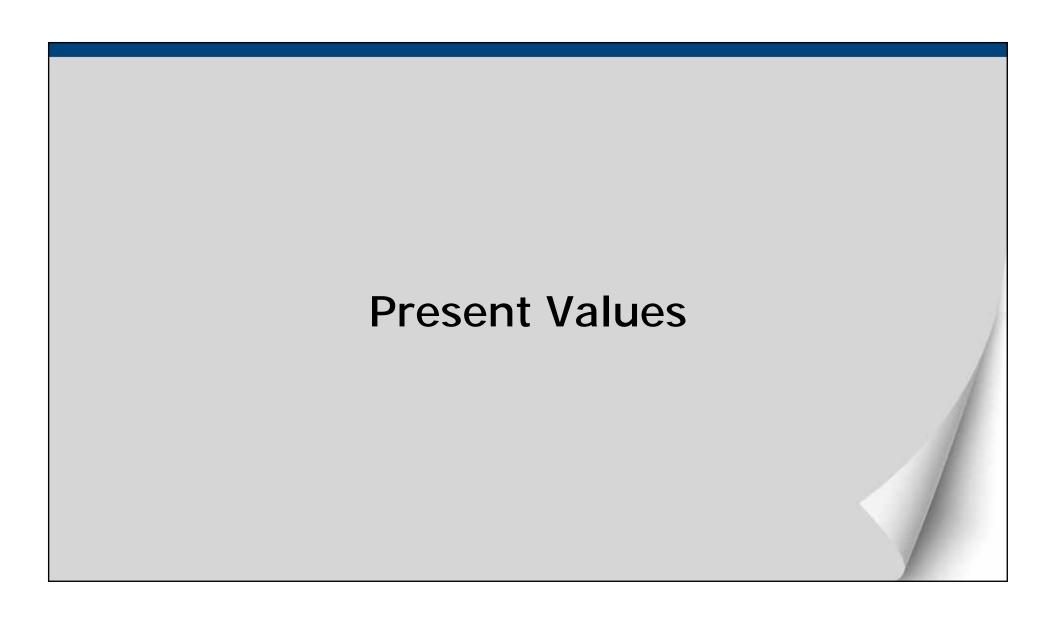
Model impact of potential plan changes on costs and liabilities



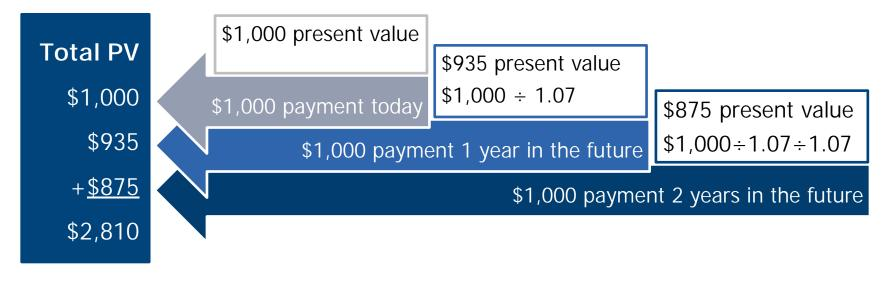
Government Requirements

Issue certification letters on plan's status, verify funding for IRS, and other requirements

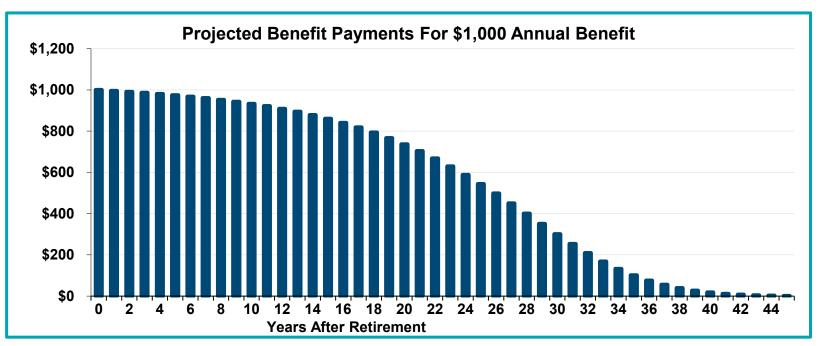
Actuaries play a critical role in pension plans by monitoring the plan's experience, advising trustees, and certifying the plan's status

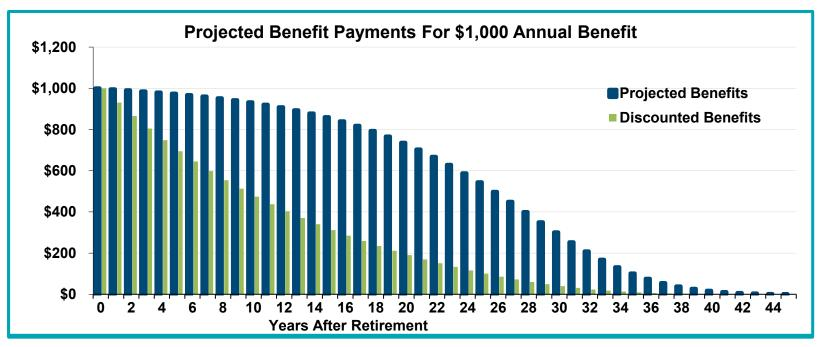


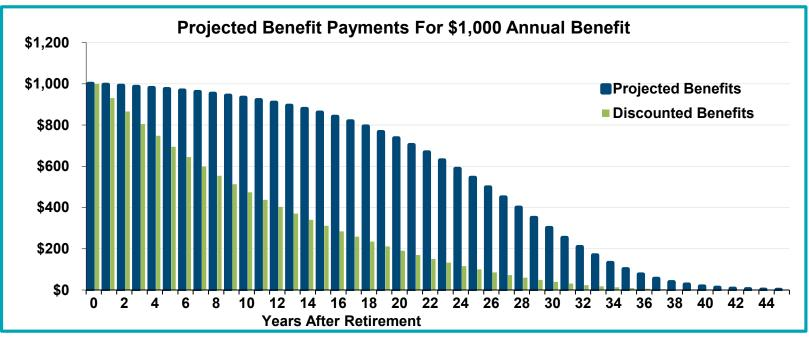
- Present Value (PV) discounts future cash flows to today
- Example—The PV of three annual payments of \$1,000, starting today, assuming 7% expected investment return

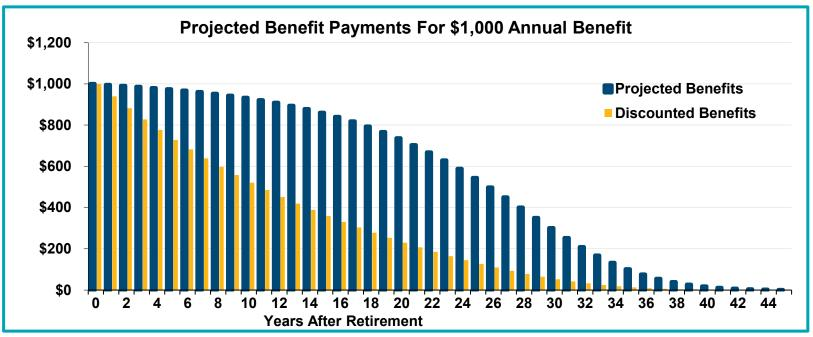


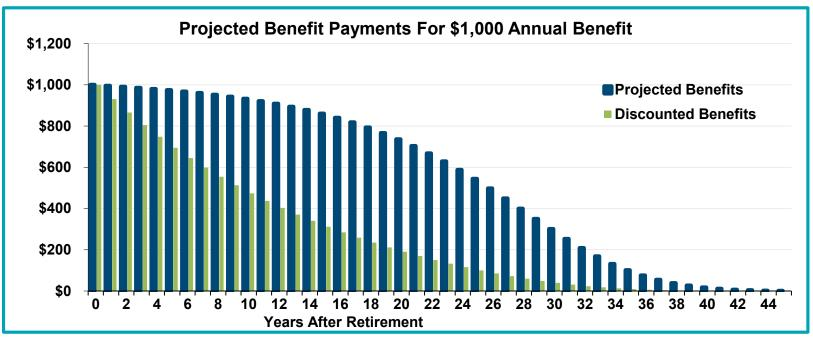
- Present Value (PV) of <u>pension benefits</u> also includes a <u>mortality assumption</u> (probability that the member remains alive)
- Example—The PV of \$1,000 payable annually to John Carpenter while he is alive =
 - \$1,000
 - + \$1,000 ÷ 1.07 x 99%
 - $+ $1,000 \div 1.07 \div 1.07 \times 98\% + ...$
 - ~ \$12,000

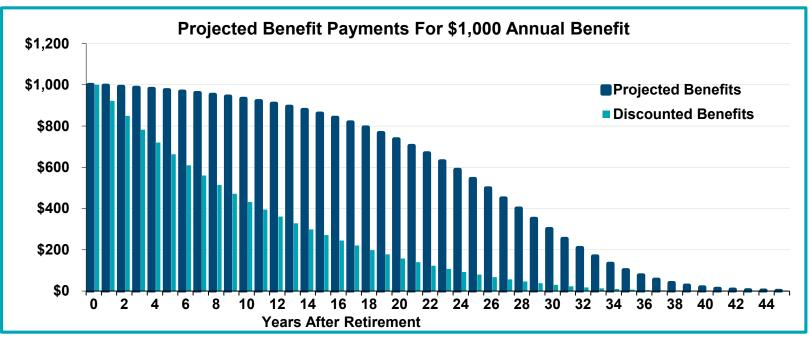




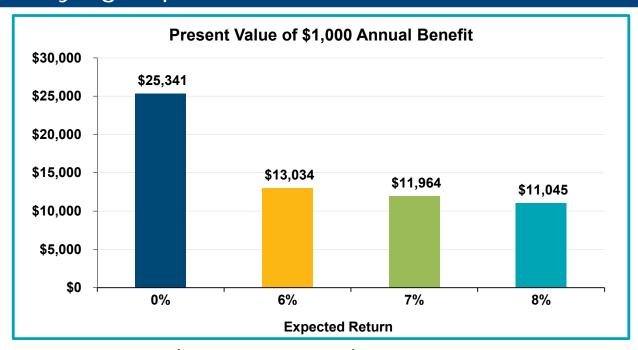






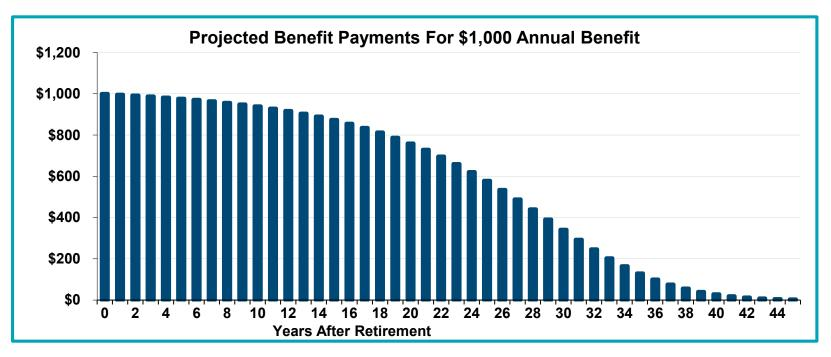


Impact of Varying Expected Investment Returns



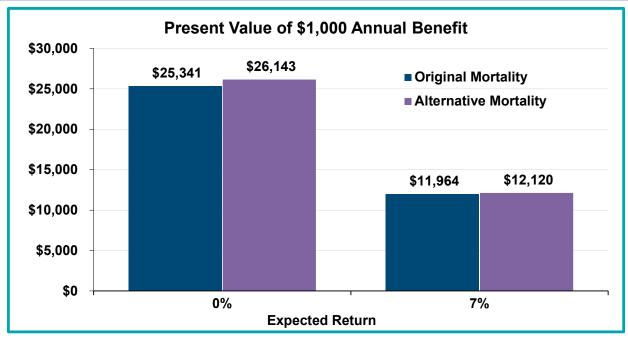
A 1% change (100 basis points) in the expected investment return changes the present value of benefits by about 8%-9%.

Impact of Varying Mortality Assumption

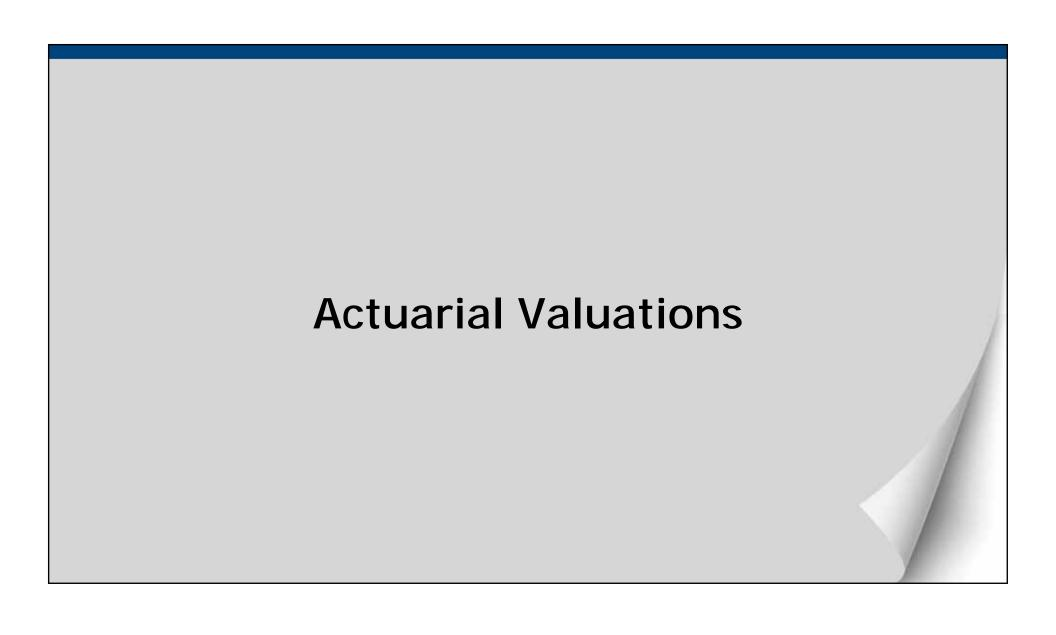


Original mortality assumption with rates reduced by 10%

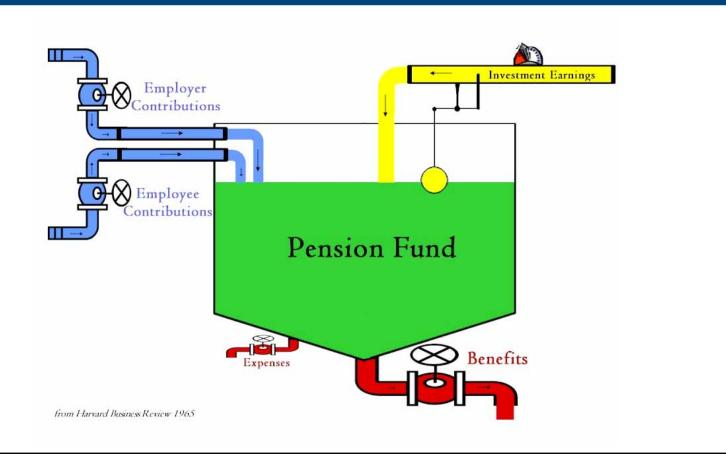
Impact of Varying Mortality Assumption

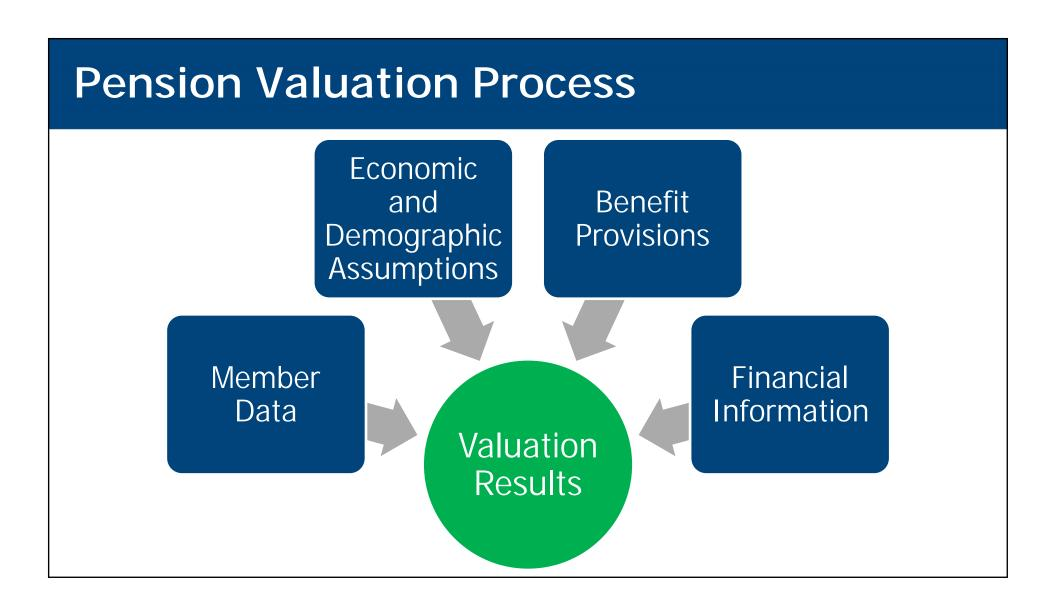


The alternative mortality assumption increased the projected benefits by 3% but only increased the present value of benefits by 1%.



Pension Valuation Process





Pension Valuation Process

- Who—Gather data about the plan participants
 - Age, gender, service, hours/contributions, marriage status, etc.
- What—Apply plan provisions
 - Who can get benefits
 - Under what conditions
 - How much
 - For how long
- When—Make assumptions regarding the future
 - Member behavior, life expectancy, investment return, etc.

Actuarial Assumptions

- Ideally unbiased, objective, long term, consistent
- Must balance recent experience with future expectations
 - Demographic: Weighted to <u>recent</u> experience
 - Economic: Weighted to <u>future</u> expectations
- Assumptions normally are determined when experience studies are done and remain in place until the next experience study

Important Actuarial Assumptions









Mortality rates

Assumptions about life expectancy impact projected benefit payments

Expected returns on plan assets affect the present value of future benefits

When participants are expected to retire influences benefit projections

Contributions

Contributions paid by future actives will fund the plan and may determine the benefit

Reasonable assumptions based on historical data and future expectations are critical for an actuarial valuation

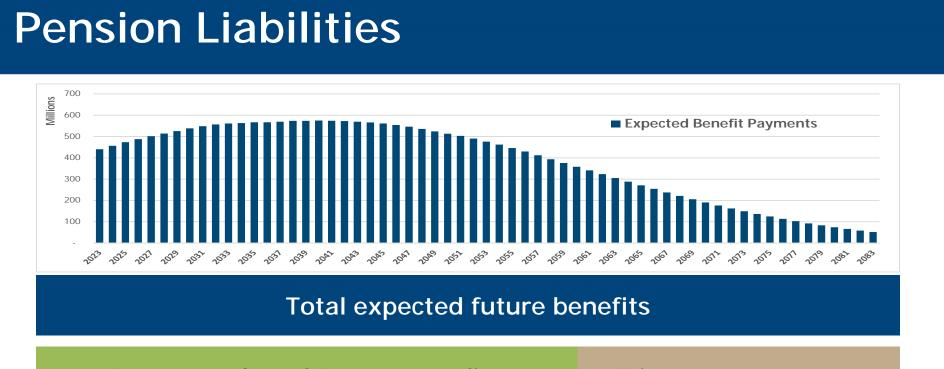
Investment returns Retirement rates

Actuarial Valuation

- Key information in an actuarial valuation
 - Actuarial Liability
 - The present value of benefits promised to participants
 - Assets
 - The amount of money set aside in the trust to pay for benefits
 - Unfunded Actuarial Liability (UAL)
 - The amount of liability not met by assets
 - Funded Ratio
 - Assets/Liability
 - Normal Cost (NC)
 - The present value of the benefits accrued in a single year

Actuarial Valuation

- Additional information in an actuarial valuation
 - Funding analysis—Are contributions adequate to fully fund future benefits
 - Expected contributions
 - Minimum Funding requirement or Board funding policy
 - Risk commentary
 - Summary of Plan demographics
 - Summary of Plan provisions
 - Summary of Plan assumptions
 - PPA Zone Status, ASC960, GASB, Withdrawal Liability . . .



Present Value of Future Benefits

Discount to present

Actuarial Liability

Normal Cost PV of Future Normal Cost

Liabilities—Not Just One Number

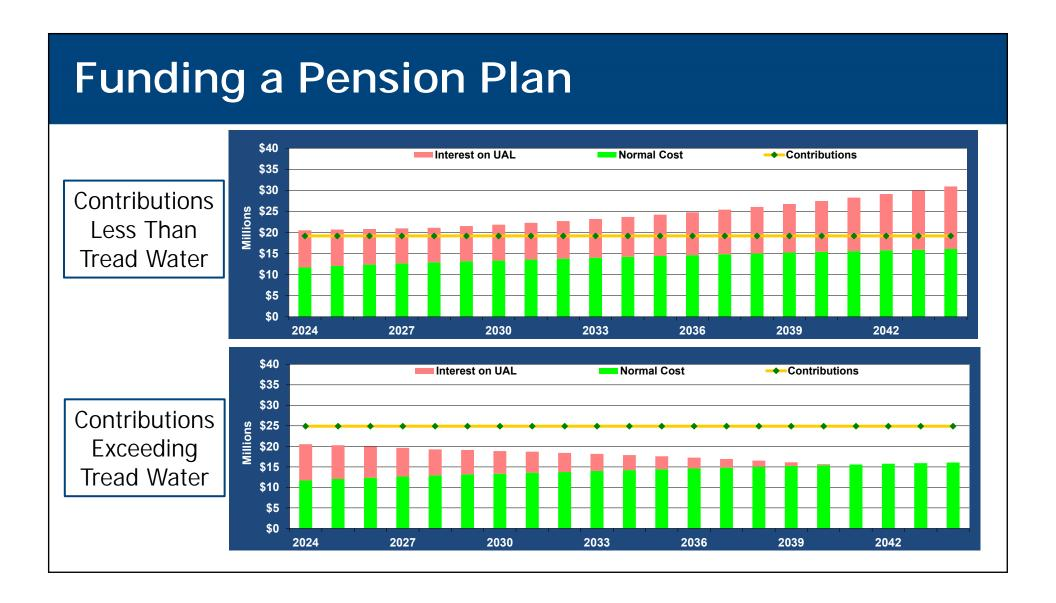
| Measure | Description | Purpose |
|--|---|--|
| Present Value of Future Benefits (PVFB) | Benefits with projected future serviceValuation assumption and method | Information for trustees to understand commitment including future service |
| Actuarial Liability (AL) | Benefits earned as of the valuation Valuation assumption and method | Funding requirement Funding Standard Account |
| Present Value of Accumulated Benefits (PVAB) | Unit Credit cost methodValuation Assumptions | PPA Certification Annual Funding Notice |
| Present Value of Vested Benefits (PVVB) | Vested (non-forfeitable) benefitsPotentially different discount rate | Withdrawal Liability calculation |
| Current Liability (CL) | IRS mandated mortalityIRS mandated discount rate based on corporate bond rates | Maximum deductible calculation |

Plan Assets—Not Just One Number

- Market value of assets (MVA)—Current value
 - Amount in the financial statements
 - May be volatile year to year depending on returns
- Actuarial value of assets (AVA)—Smoothed value
 - Often used for funding requirements because it is more predictable
 - A five-year smoothing period is common

Funding a Pension Plan

- Two components to pension plan funding
 - 1. Normal Cost—Pay for the benefit earned in the current year
 - 2. Amortization of UAL—Fund up assets to cover benefits promised
- Treadwater Contribution measure is Normal Cost plus Interest on UAL
 - If contributions are greater than the Treadwater
 Contribution, then the UAL is expected to decrease



Funding a Pension Plan

- Many variations to actual funding
 - Multiemployer Plan contributions are typically collectively bargained
 - Comparison to minimum required contribution
 - Contribution shortfalls reduce credit balance and surpluses increase credit balance
 - Public Plans may have contributions set by legislation or board funding policy
 - Required to disclose Actuarially Determined Contribution (ADC)
- Actuarial Valuation includes assessment of contribution adequacy

PPA Zone Status—Multiemployer Plans

 PPA Status is based on projected funded percentage and Credit Balance

Critical

Projected funding deficiency within 4 or 5 years

Endangered

Under 80% funded or projected funding deficiency with in 7 years

Critical and Declining

In critical status and projected to go insolvent within 20 years

Safe by Special Rule

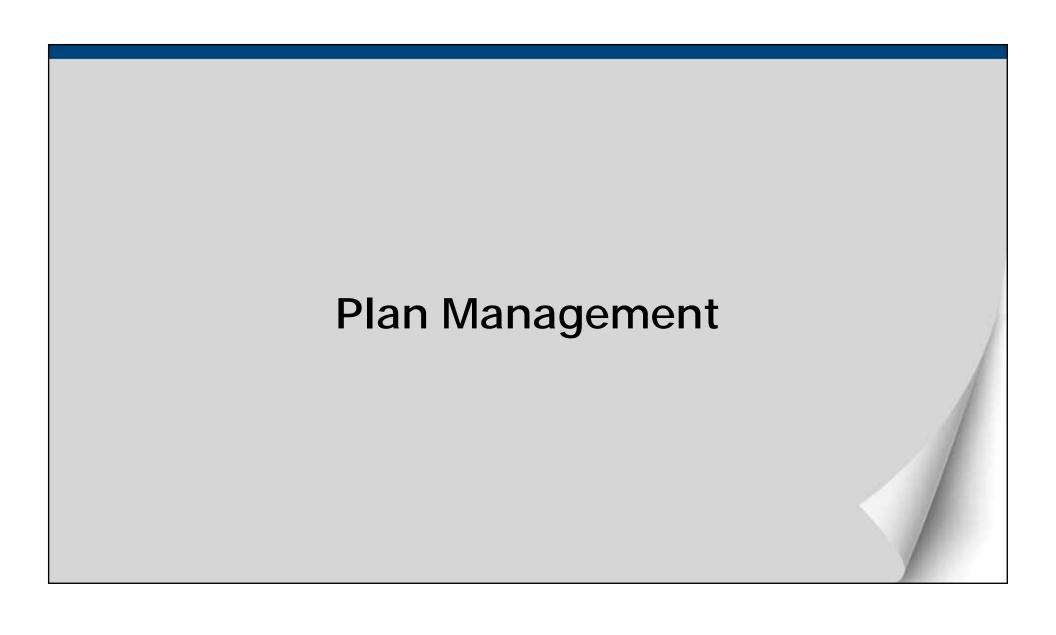
If no corrective action is required to return to safe within 10 years

Safe "Green"

(none of the above)

PPA Zone Status—Required Actions

| Status | Actions Required | |
|--------------------------------------|---|--|
| Safe | None | |
| Safe by Special Rule | Notice to PBGC, Unions, Employers | |
| Endangered | PPA Notices, Adopt a Funding Improvement Plan (FIP) | |
| Seriously Endangered | PPA Notices, Adopt FIP (more time) | |
| Projected Critical within five years | Notice to PBGC, PPA Notices, may adopt a Rehabilitation Plan (RP) | |
| Critical | PPA Notices, Adopt RP | |
| Critical and Declining | PPA Notice, Adopt RP, Suspension Eligible | |



Beyond the Actuarial Valuation

- Actuarial Valuation is only a snapshot at one point in time
- To effectively manage a pension plan, it is important to understand:
 - Where the plan is headed in the future
 - How could contribution and benefit changes impact the plan's outlook
 - What is the impact of volatile future investment returns and changing employment levels

What Trustees Can Control

Contribution Schedules

Trustees adopt and negotiate contribution schedules, though amounts are often set in bargaining

Benefit Changes

Trustees can modify benefit provisions and adjust benefits. More options are available as part of funding improvement or critical status rehabilitation plan.

Funding Policy

Trustees establish funding policies to meet objectives, like fully funding the plan over a period



Trustees set investment policies and asset allocation impacting plan funding levels

Actuarial Assumptions

Trustees work with actuaries to set assumptions used to calculate liabilities and valuation results

Pension Plan Management

- Trustees monitor the health of the plan and may make changes as needed
 - The valuation is an important snapshot of health
 - Where the plan is headed is more important
- Projections provided by your actuary can be a valuable tool to manage plan health
 - Pension plans are a long-term commitment
 - Changes often take time to impact the plan

Types of Projections

"What if" Scenarios

- What if all the assumptions come true?
- How does the picture change if . . . ?

Sensitivity Testing

 How sensitive is the plan to changes in assumptions?

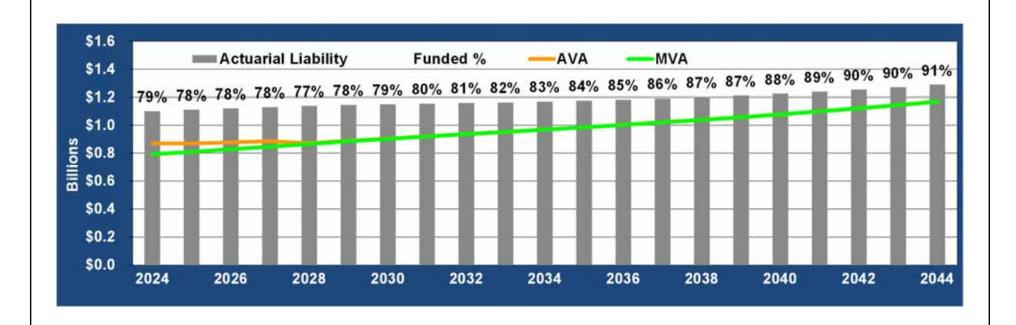
Stress Testing

 How is the plan affected by shocks?

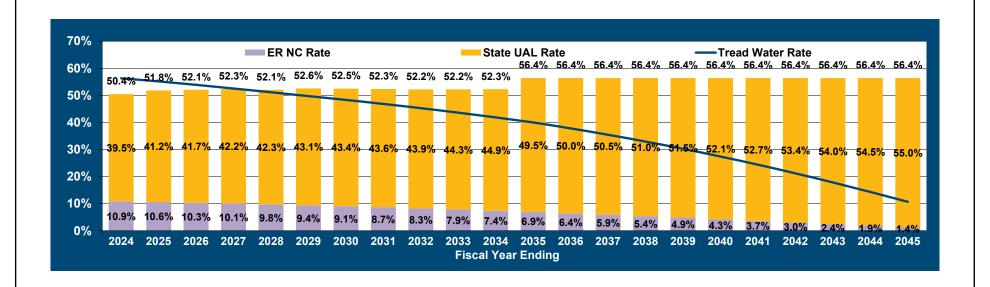
Stochastic (Monte Carlo Simulations)

 What is the likelihood of an event occurring (e.g., being fully funded, remaining above 80% funded, etc.)?

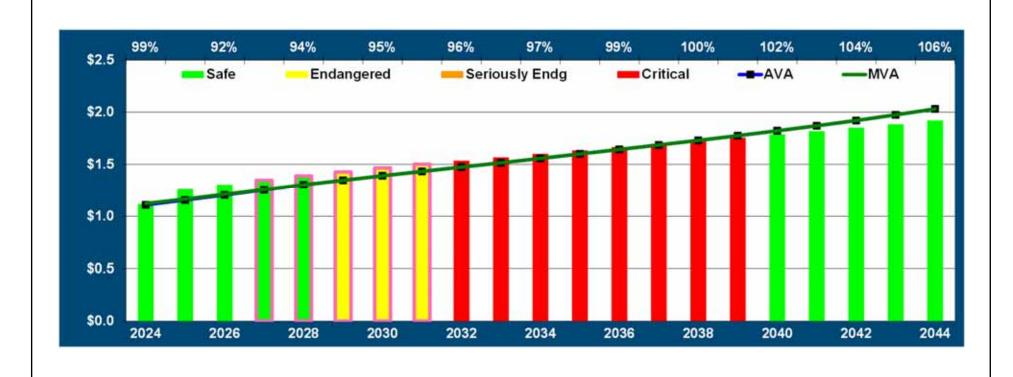
Projection of Assets and Liabilities



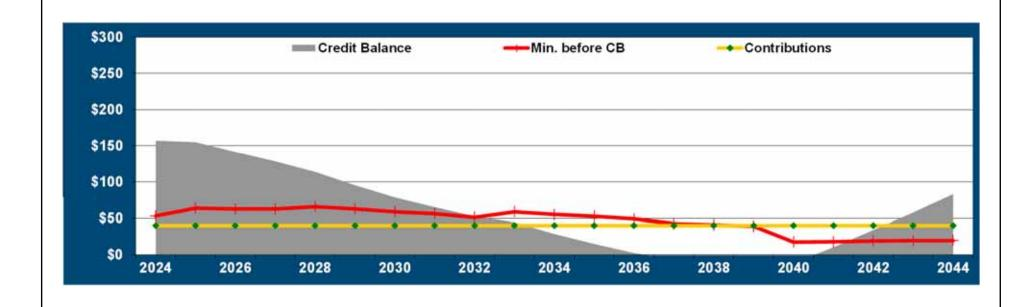
Projection of Funding Requirements and Contributions



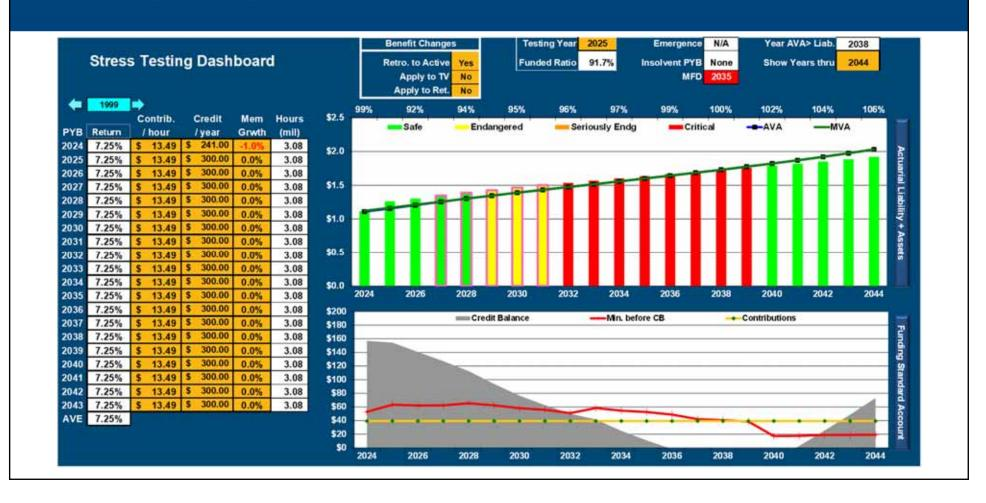
Projections of PPA Status



Projections of Credit Balance and Minimum Funding



Dashboard



Key Takeaways

- Pension plans can provide dignified retirement for members
- Trustees are responsible for managing the health of the plan
- Actuarial valuations give annual snapshot
- Use projections to understand:
 - Where the plan is headed
 - How changes now will impact the future
 - Sensitivity of the plan to assumptions.

Your Feedback
Is Important.
Please Scan
This QR Code.

Session Evaluation

